



DISHWASHER

CENTER OF ALL YOUR FOOD SERVICE NEEDS

UNDER COUNTER HIGH TEMPERATURE DISHWASHER WITH DIGITAL CONTROL

Item: 46798

Model: CD-GR-0500




High Performance and Quality Under counter Dishwasher

Features:

- Automatic Fill
- Double skin door
- Automatic drain pump
- Self-cleaning mode
- Built in booster heater
- Built in chemical pumps
- IP 44 washing pump
- Guarantee rinse temperature
- · Self-diagnostic mode
- · 3 washing programs available
- Easy access for maintenance
- Durable inox construction
- Standard pressure reducer valve (PRV)
- · Standard back cover

Product might not be exactly as shown











Authorized Dealer

DISHWASHER UNDER COUNTER DISHWASHER



PRODUCT SPECIFICATIONS ITEM 46798 MODEL CD-GR-0500 **BASKET SIZE** 20" x 20"/ 500 x 500 mm **POWER SUPPLY** 208-240V / 60Hz / 1 Ph **POWER** 3.6 kW AMP 16 A WASH PUMP MOTOR 0.75 HP

Plug and Wire (not included): Requires a certified electrician to install unit.

WATER CONNECTION	
FLOW PRESSURE	20 psi ± 5
WATER CONSUMPTION / RACK	0.58 gal (2nd program)
WATER CONSUMPTION / HOUR	11.0 gph
WATER INLET CONNECTION	3/4"
DRAINING CONNECTION	1.0"

CAPACITY		
CAPACITY	Booster tank: 6L, Wash tank: 35L	
HEATING ELEMENT	Booster tank: 3 kW, Wash tank: 2.8 kW	
RACK / HOUR (1ST PROGRAM)	28	
RACK / HOUR (2ND PROGRAM)	19	
RACK / HOUR (3RD PROGRAM)	14	
WASH CYCLE 1	103 sec	
WASH CYCLE 2	163 sec	
WASH CYCLE 3	223 sec	
RINSE CYCLE	16 sec	

WORKING TEMPERATURE	
WASHING	72 °C / 161 °F
RINSING	72 °C / 161 °F
MIN-MAX SET POINT TEMPERATURE	30°C - 90°C

Commercial dish washer model: CD-GR-0500

- · Rinse with fresh water
- · Connection to minimum 55°C water supply
- Guarantee rinse temperature Minimum Maximum set point Temp adjustment: 30°C 90°C



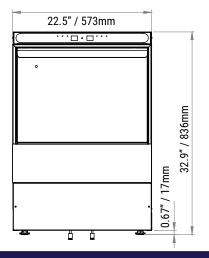


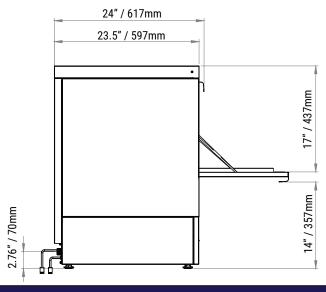


- 1. NSF certified indicators for wash temperature, rinse temperature and rinse pressure
- 2. 304 stainless steel body and handle, heavy duty & corrosion resistant
- 3. Upper and lower wash/rinse arms with high temperature cycles
- 4. 1 peg rack, 1 flat rack & 1 cutlery tray included

14"/ 360 mm
12.8" / 325 mm
22.5" x 24" x 33" / 573 x 617 x 836 mm (38" / 966 mm with door open)

GROSS DIMENSIONS	
GROSS DIMENSIONS	23" x 27" x 38.5" / 590 x 690 x 980 mm
GROSS WEIGHT	132 lbs/ 60 kg





 ${\it NOTE: Normal operation generates steam}$ that may escape from the door. Materials like wood, laminate etc. are unsuitable for areas exposed to dishwasher steam and only stainless steel surfaces is recommended.

OMCAN INC.

Telephone: 1-800-465-0234 Fax: (905) 607-0234 E-mail: sales@ omcan.com Website: www.omcan.com













